# The 2007 CAD Salary Survey



n October 2007, we asked our user community to volunteer a few minutes of their time so that we could collect information for the Sixth Annual CAD Salary Survey. Thank you, so much, for taking the time to contribute to this resource. And, a reminder to those who did not participate in 2007—this is an anonymous survey consisting of 17 questions, which is presented in broad groups and is in no way traceable to you as an individual. So, please, next fall add your own \$0.02 to this reference.

We had a very respectable 6,721 participants this year. And, in consideration of member suggestions, a couple of changes were made, such as the addition of the job title BIM Manager and the field Building Automation Systems, so be sure to check those out. Here are some statistics that stood out we compiled this year's survey.

Facilities Management had a huge leap in responses this year, which makes me very proud.

Women are holding steady at about 15 percent of the design and engineering population, and are still earning roughly 12 percent less than men.

Salaries have increased an average of 4.2 percent, and feelings of job security have remained fairly steady from last year (despite the US housing slump) with 85 percent of respondents saying they felt "secure" or "very secure" in their positions. We're holding steady as well with a Job Satisfaction rating of 79 percent Satisfied or Very Satisfied.

Would you like to know which fields and job functions pay the most? Which industries have been giving the largest salary increases? Which disciplines have a significant number approaching retirement age? Which jobs you can find more women occupying? Which fields offer the best benefits and return the highest levels of job satisfaction? Well, if you do, then you'd better head over to the AUGI website, where I'll be putting the remainder of this year's data.

You'll notice that we have only 10 of the 26 disciplines listed here in *AUGIWorld*, if you want to know the average income (and more) of the remaining fields, you'll have to log in to the AUGI site and check it out from there. Note: disciplines not shown in this issue would be those with lower rates of response in the survey. They are: Sales and Marketing, Government, Electrical/

Electronics, Landscaping, Tool/Die/Molding, Petroleum/Gas, Manufacturing, Automotive, Structural, Software, Aerospace, Civil, Mining, CAD, Semiconductors and Shipbuilding.

Luckily we've managed to squeeze in the results from all 12 job titles here in the magazine.

So, flip though, take a look at some of the factors that affect pay such as your level of education and your years of experience.

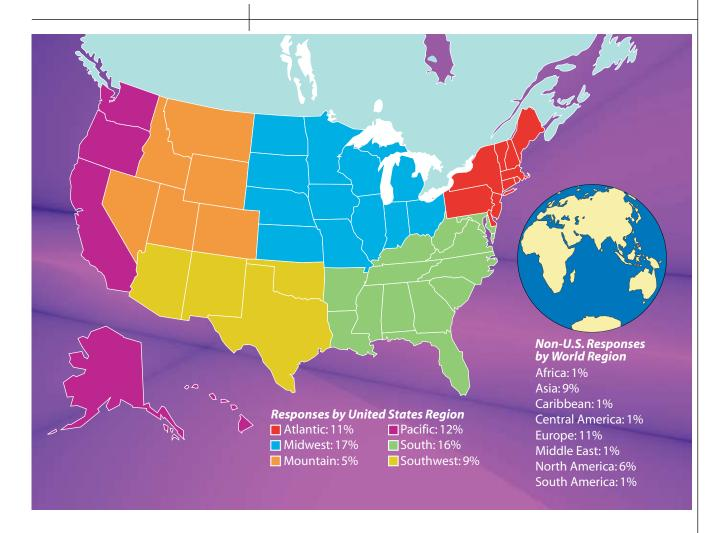
For more observations about this survey, listen to my podcast, accessible from the home page at www.AUGI.com or from here: http://www.AUGI.com/publications/default.asp?page=1692.

If you have any questions, please read the FAQ posted on the AUGI site, and feel free to send suggestions to salarysurvey@augi.com.

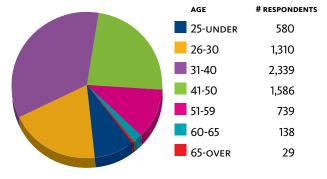


Melanie Perry is Facilities-Management CADD coordinator working for BJC Healthcare. She is the Salary Survey Manager, the AutoCAD Community Chair, President of the Gateway AUG, and a free-

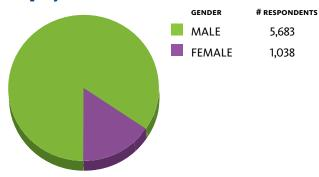
lance writer. Melanie can be reached at mistressofthedorkness@gmail.com.







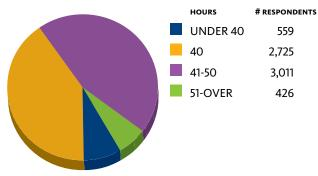
# **Employee Gender**



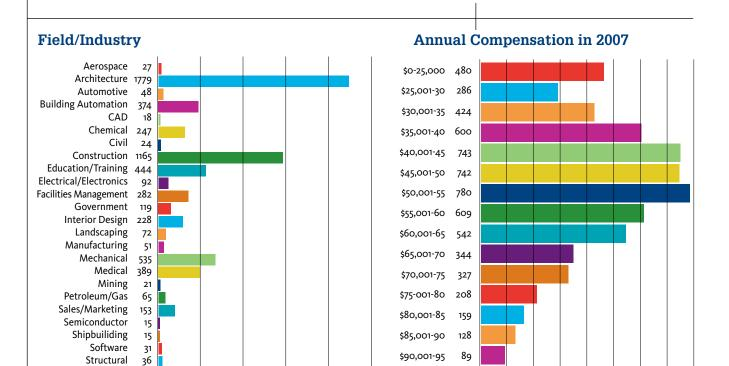
# Compensation



## **Hours Worked Per Week**



Jan/Feb 2008 7



\$95,001-100

over \$100,000

62

198

100

200

300 400

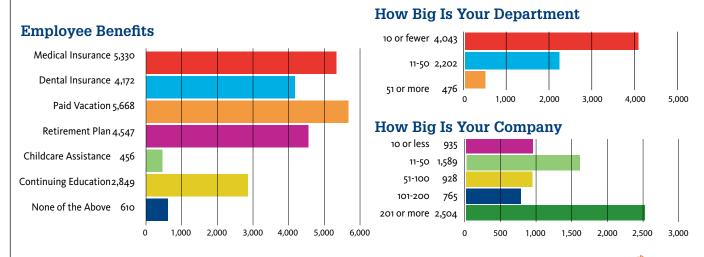
500 600

700

800

#### Job Title/Function **Salary Increase in Last 12 Months Account Executive** Decrease 143 Architect 446 No Increase 1,290 Bim Manager 109 CAD Manager 1078 1-2% 1,061 Computer Programmer 26 3-4% 1,837 Designer 1640 Drafter 1634 5-7% 1,014 Engineer 558 Instructor/Trainer 146 8-10% 619 iT Manager/Admn 98 Land Surveyor 11-15% 310 34 **NC Programmer** 10 over 15% 447 Project Manager 337 **Tool Designer** 16 0 500 1,000 1,500 2,000 2,500 Other 579 0 500 1,000 1,500 2.000

2000



Telecommunications

Tool/Die/Molding

Other

408

68

15

400

800

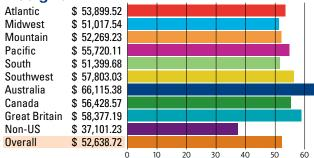
1200

1600

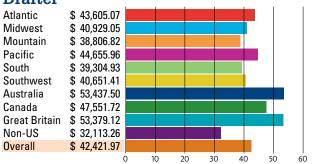
# AVERAGE SALARY BY JOB TITLE/REGION

Survey respondents were asked to provide their salary data in U.S. dollars. They were given access to an online currency translator to assist them in this effort.

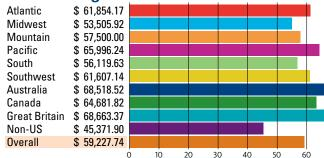
# Designer



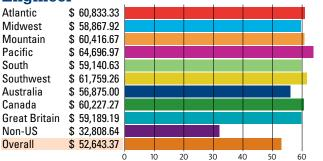
## **Drafter**



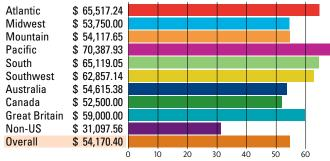
## **CAD Manager**



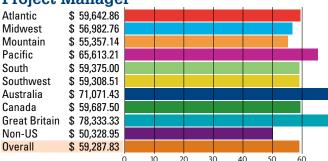
# **Engineer**



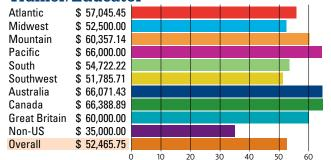
## **Architect**



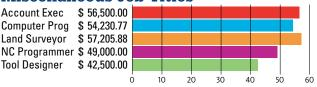
## **Project Manager**



## Trainer/Educator



## Miscellaneous Job Titles



Not Enough Response for Regional Breakdowns

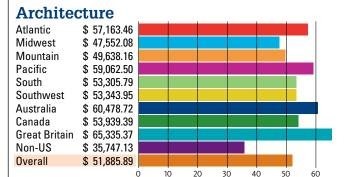
Additional information is available at augi.com/surveys.



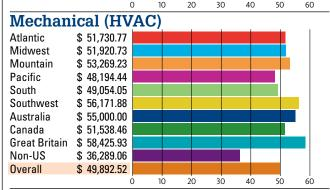
Jan/Feb 2008 9

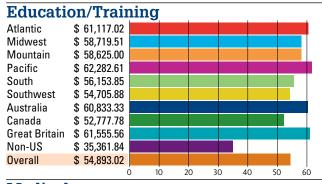
# **AVERAGE SALARY BY INDUSTRY/REGION**

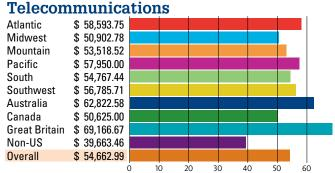
This information pertains only to the top 10 disciplines.

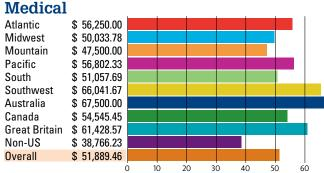


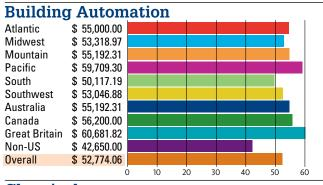
#### Construction Atlantic \$ 55,000.00 Midwest \$ 49,736.84 Mountain \$ 50,608.11 Pacific \$ 58,774.51 South \$ 50.921.05 Southwest \$ 53,070.47 Australia \$ 63,275.86 \$ 57,172.13 Canada Great Britain \$ 59,184.78 Non-US \$ 41,679.39 Overall \$ 51.873.39 20 30 40 50 60



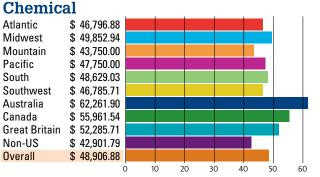


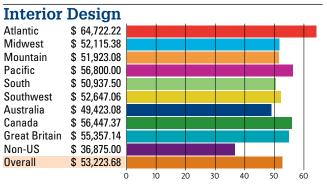






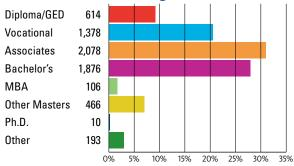
Facilitie	s Mana	gem	ent				
Atlantic	\$ 58,088.24						
Midwest	\$ 50,833.33						
Mountain	\$ 46,250.00						
Pacific	\$ 56,907.89						
South	\$ 46,377.55						
Southwest	\$ 50,104.17						
Australia	\$ 65,000.00						
Canada	\$ 47,222.22						
<b>Great Britain</b>	\$ 61,500.00						
Non-US	\$ 37,279.41						
Overall	\$ 50,434.40						
		0 1	0 2	0 3	0 4	0 5	0 60



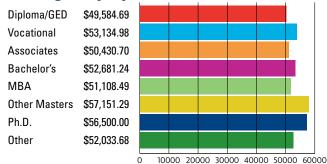


# **AVERAGE SALARY BY MAJOR FACTORS**

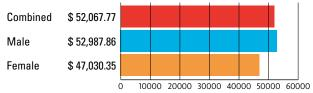
# **Education Level/Degree Attained**



# **Average Pay By Education Level**

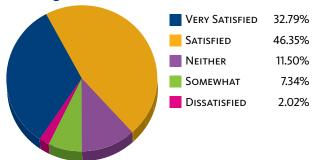


# **Average Pay Per Gender**

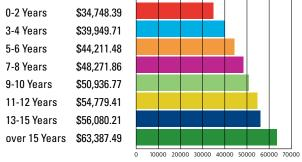


This is an 12.7% difference, compared to the 11.5% difference in 2007.

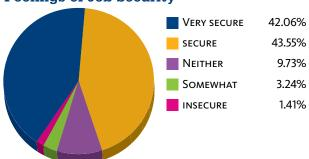
# **Feelings of Job Satisfaction**



# **Average Pay By Years of Experience**



# **Feelings of Job Security**



# Additional information is available at augi.com/surveys.



Jan/Feb 2008